CONFERENCE

TABLES with Architectural Bases

Price Guide 4





TABLE OF CONTENTS

- 3 General Information
- 5 Product Specifications
- 7 Pricing Conference Tables

General Information

Sales of In2design products are in accordance with the terms and conditions outlined in this Price List. These terms and conditions may be changed or supplemented only by a separately written document signed and authorized by in2design.

Prices

The prices published in this Price List, as well as those quoted by in2design shall be suggested List Prices. List Prices are subject to change without prior notice.

List Prices are those that are in effect at time of order receipt. If shipping date requested is more than 90 days from date of order, in2design shall have the right to use the published list prices effective at the time of shipment.

Taxes

All prices shown in this Price List are exclusive of sales, excise, GST and other applicable taxes. The Purchaser is responsible to remit directly to in2design all such taxes as per the invoice.

A Tax Exemption Certificate (if applicable) must be on file with in2design prior to the product shipment, otherwise, sales tax will be due and payable.

Payment Terms

All orders are invoiced at time of shipment. Terms of payment are NET thirty (30) days from date of invoice.

In2design shall exercise the right to enforce a charge amounting to 2% per month, or 24% annually on any past due invoice or outstanding balance.

All products sold shall remain the personal property of in2design until fully paid. The purchaser agrees to perform all acts which may be necessary to assure retention of title to such products to in2design until such time as the products have been paid in full.

Credit

Should the Purchaser fail to fulfill the terms of payment, in2design may defer further shipments until all such payments are made or may, at its option cancel the unshipped balance without prejudice to any other rights which in2design may have against the Purchaser.

Shipments and deliveries shall at all times be subject to approval of the Purchaser's credit.

Order Placement

In2design requires that all orders be submitted in writing as represented by a valid Purchase Order and accompanied by a layout/drawing to avoid errors and or duplication. The Purchaser is responsible for providing complete and accurate information when placing an order. Orders with incorrect/incomplete information will result in order processing and shipment delays. Product leadtimes will be based upon receipt of a complete and accurate Purchase Order.

Order Acknowledgement

All orders submitted will be acknowledged. It is the Purchaser's responsibility to review the acknowledgement for accuracy. In the event of an error, the Purchaser must notify in2design immediately (within 48 hours) in writing by fax or e-mail.

Delivery Dates

In2design shall exercise its best efforts to deliver within the date specified on the Acknowledgement. In2design shall not incur any obligation or liability to the Purchaser for delay or failure to deliver goods due to causes beyond our control.

Order Changes & Cancellations

Any changes to the original Purchase Order must be received in writing within 48 hrs of the order acknowledgement. Any change to the original Purchase Order beyond the 48 hrs will result in re-scheduling and subject to a restocking charge commensurate with the incurred production costs.

All orders are considered firm and not subject to cancellation by the Purchaser without the written consent of in 2 design. Special order items and COM items are not subject to changes or cancellation under any circumstances.

COM Orders

A request for non-standard material (laminate) must be approved prior to acceptance of an order. Material must be shipped prepaid to in2design Customer Service Team and properly identified. Performance of COM is the sole responsibility of the Purchaser.

Errors & Omissions

All quotations, acknowledgements and invoices are subject to corrections for any errors and omissions.

Shipping & Delivery

All products are sold F.O.B. in2design's Manufacturing Facility: Vaughan Ontario, unless otherwise stated and agreed.

The Purchaser will determine the method of transportation and the routing of shipment.

Shipping & Delivery

All deliveries will be dock-to-dock, unless otherwise specified.

Shipment Claims

In2design carefully prepares and inspects all products for safe shipment. Legal title to merchandise passes to the Purchaser upon acceptance by the carrier. Inspect all cartons upon delivery.

It is the responsibility of the Purchaser to examine goods upon receipt and to file any claims with the carrier for losses or damage to the product. Details of visible damage should be noted on the delivery receipt. Product shortages must be noted on delivery receipts at the time of delivery and immediately reported to the carrier for correction.

Failure to make any claims against in2design within 10 days shall constitute acceptance of the products and a waiver of any defects, errors or shortages discovered upon inspection.

Product Returns

No return of product will be accepted without the written consent of in2design. Any shipment returned without prior written approval will be refused and returned to the sender freight collect. If approved, a minimum restocking charge of 35% of the original net price shall be charged on returns for credit or refund provided the goods are received in original factory condition.

Storage

In the event the Purchaser requests postponement of the shipment beyond the scheduled delivery date, in2design, in2design may transfer product to storage at the Purchaser's risk and expense. Upon such transfer, the Purchaser assumes risk of loss or damage.

Product Warranty

In2design warrants it products to be free from defects in material and workmanship for a period of ten (10) years from the date of delivery. This warranty extends only to original Purchasers acquiring the product directly from Authorized Dealers and shall apply to product(s) installed by Authorized installers.

This warranty does not extend to C.O.M. applied to in2design products, or products which have been modified or installed contrary to recommended application and installation guidelines.

In2design will not authorize any warranty, parts or labour without the appropriate warranty numbers. All claims with respect to products alleged to be defective must be made within ten (10) days and submitted in writing.

This warranty excludes normal wear and tear, damages caused during shipment or storage; damage due to accident; improper use, negligence or willful abuse; unauthorized alternations or improper installation.

In2design extends no other warranties, expressed or implied, including warranty of merchantability or fitness for a particular purpose. In2design shall not be liable for loss of time, inconvenience, commercial loss, incidental or consequential damages.

Customer Satisfaction

Our goal is to provide the very best service to our customers and to ensure complete product and performance satisfaction. We will exercise our best efforts to achieve this goal.

Quality Standards

All in 2 design products are ANSI/BIFMA tested and manufactured to ISO 9001 Quality Standards.

Conference Tables

Tables are available in a vast selection of High Pressure Laminates (HPL) & Melamine Laminates (ML).

Two "styles" are offered with 1.5" Reverse Taper Hardwood Edge & a 3mm thick matching PVC Edge providing durability & user safety. The Hardwood Edge is available on a limited laminate selection & stained to match.

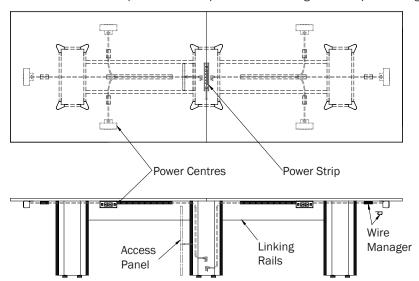
Our Table offering is available in various lengths & widths. Tables are comprised of a Top, Architectural Bases with Silver Corner Accents & Access Panel, Linking Rails, Integrated Wire Management System & Power Centres on Powered units.

Power Centres

Contemporary style power solutions constructed of durable metal in Silver or Black powder coated finishes. Power Centres are available in a multitude of power, USB, data, HDMI, HD VGA & Audio configurations to support technology requirements. Undermount & Desk Top Power Centres are standard in this Table offering. All Power units are UL Listed. Power units are standard with cords with moulded plug or optional hardwire. Cords are available in lengths of 72" & 108".

Wire Management

Conference Tables feature integrated wire management channels to facilitate cables from Undermount Power Centres to Power Strip & Core Drill. For additional details please refer to specification drawings. Desk Top Power registers over Base.



Connections

Metal-to-Metal mini-fix and Dowel Joinery connections. All hardware is included. Each Module is shipped ready to be assembled.

Adjustable Glides

Each Architectural Base is equipped with four (4) 1-5/8" diameter Heavy Duty adjustable glides.

Woodgrain Direction

Standard Woodgrain Direction for Architectural Bases is "vertical", direction for Tops & Support Rails is horizontal (long grain).

Finish Options

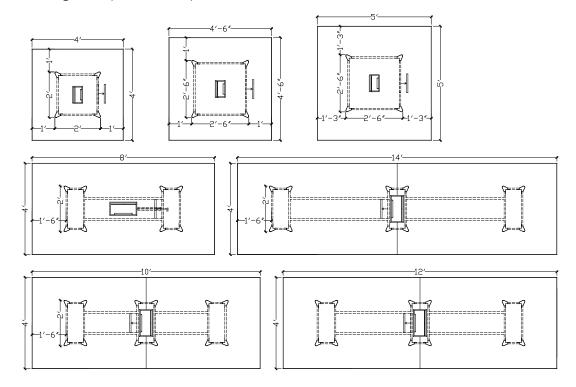
Please refer to our website at www.In2-design.com. Please note that finishes for the 1.5" Reverse Taper Hardwood Edge is limited to; Fusion Maple, River Cherry, HiTeak, Milano Oak, Shaker Cherry, Wenge & Cocobala. For custom finishes, please contact your local In2 Design Representative.

Product Codes

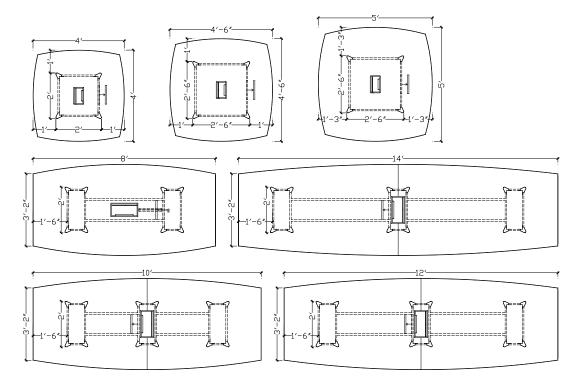
Product codes contained herein identify the product category, product size and product attributes. Laminate finish selections are required to complete the product code.

Conference Tables - Product Overview

Square & Rectangular Shape with Desk Top Power

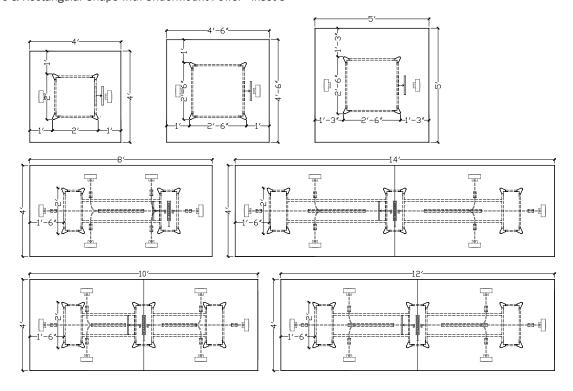


Arched Square & Boat Shape with Desk Top Power

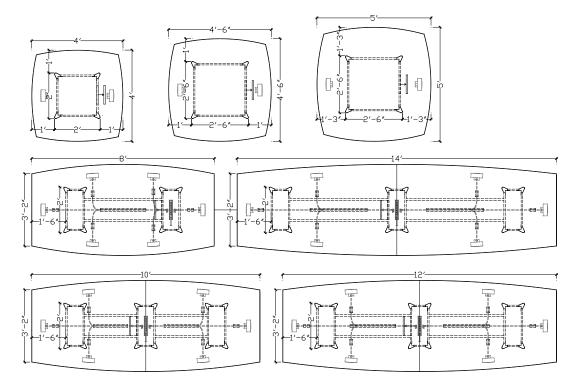


Conference Tables - Product Overview

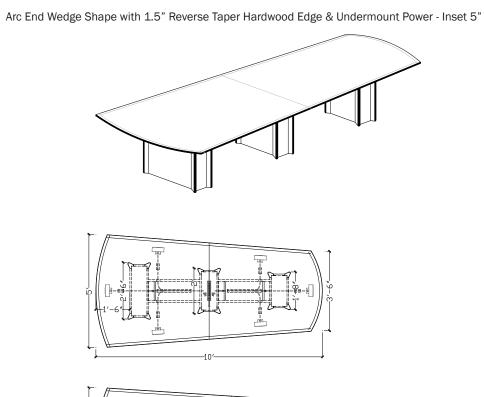
Square & Rectangular Shape with Undermount Power - Inset 5 "

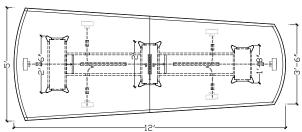


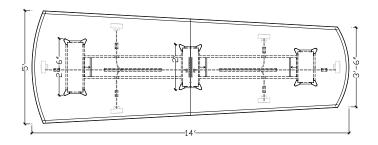
Arched Square & Boat Shape with Undermount Power - Inset 5"

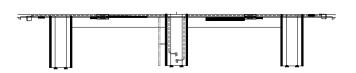


Conference Tables - Product Overview







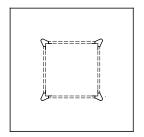




Square Conference Tables (Non-Powered)

		3 MM P	VC Edge	Dimensions		Cubic
Description	Product Code	ML Price	HPL Price	$W \times D \times H$	Weight	Feet

48" x 48" Square

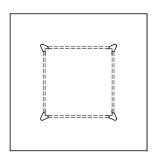


SQ 48 A24 1545 1730 48 48 29 166 50

Includes:

- 48" x 48" Square Top, (1) Section
- (1) 24"w x 24"d Architectural Base with Silver Metal Corner Accents

54" x 54" Square

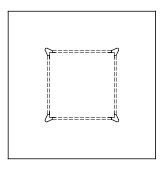


SQ 54 A30 1915 2120 54 54 29 215 64

Includes:

- 54" x 54" Square Top, (1) Section
- (1) 30"w x 30"d Architectural Base with Silver Metal Corner Accents

60" x 60" Square

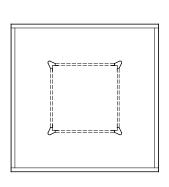


SQ 60 A30 2025 2260 60 60 29 233 78

Includes:

- 60" x 60" Square Top, (1) Section
- (1) 30"w x 30"d Architectural Base with Silver Metal Corner Accents

Square with 1.5" Reverse Taper Hard Wood Edge

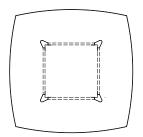


SQ 48 A24 W 3265 48 48 29 166 50 64 SQ 54 A30 W 3785 54 54 29 215 SQ 60 A30 W 4000 60 60 29 233 78

Arched Conference Tables (Non-Powered)

•	,	3 MM P	VC Edge	Dimensions		Cubic
Description	Product Code	ML Price	HPL Price	$W \times D \times H$	Weight	Feet

48" x 48" Arched Square

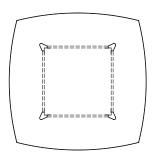


ASQ 48 A24 1655 1850 48 48 29 161 50

Includes:

- 48" x 48" Arched Square Top, (1) Section
- (1) 24"w x 24"d Architectural Base with Silver Metal Corner Accents

54" x 54" Arched Square

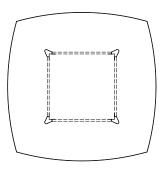


ASQ 54 A30 2040 2265 54 54 29 209 64

Includes:

- 54" x 54" Arched Square Top, (1) Section

60" x 60" Arched Square

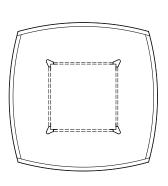


ASQ 60 A30 2185 2440 60 60 29 226 78

Includes:

- 60" x 60" Arched Square Top, (1) Section
- (1) 30"w x 30"d Architectural Base with Silver Metal Corner Accents

Arched Square with 1.5" Reverse Taper Hard Wood Edge

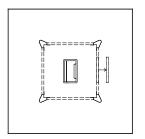


ASQ 48 A24 W 3440 48 48 29 161 50 ASQ 54 A30 W 3930 54 29 209 64 ASQ 60 A30 W 4145 60 60 29 226 78

Square Conference Tables (Powered - Desk Top)

	3 MINI PVC Euge		Diffictisions		Cubic	
Description	Product Code	ML Price	HPL Price	$W \times D \times H$	Weight	Feet

48" x 48" Square with Desk Top Power

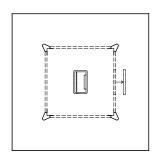


SQ 48 A24 P 2185 2370 48 48 29 179 50

Includes:

- 48" x 48" Square Top, (1) Section
- (1) 24"w x 24"d Architectural Base with Silver Metal Corner Accents
- (1) 10" x 28" Access Panel, Code: AP 1028
- (1) Power Centre, (2) power, 72" Cord, Silver, Code: INT SP 012-72
- Convenience Receptacle on underside
- For Data Options reference Telecom Plates, page 24

54" x 54" Square with Desk Top Power

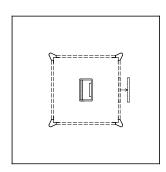


SQ 54 A30 P 2555 2760 54 54 29 228 64

Includes:

- 54" x 54" Square Top, (1) Section
- (1) 30"w x 30"d Architectural Base with Silver Metal Corner Accents
- (1) 10" x 28" Access Panel, Code: AP 1028
- (1) Power Centre, (2) power, 72" Cord, Silver, Code: INT SP 012-72
- Convenience Receptacle on underside
- For Data Options reference Telecom Plates, page 24

60" x 60" Square with Desk Top Power

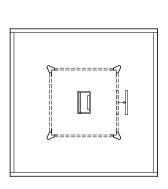


SQ 60 A30 P 2665 2900 60 60 29 246 78

Includes:

- 60" x 60" Square Top, (1) Section
- (1) 30"w x 30"d Architectural Base with Silver Metal Corner Accents
- (1) 10" x 28" Access Panel, Code: AP 1028
- (1) Power Centre, (2) power, 72" Cord, Silver, Code: INT SP 012-72
- · Convenience Receptacle on underside
- For Data Options reference Telecom Plates, page 24

Square with 1.5" Reverse Taper Hard Wood Edge & Desk Top Power

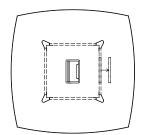


SQ 48 A24 W P 3905 48 48 29 179 50 SQ 54 A30 W P 4425 54 54 29 228 64 SQ 60 A30 W P 4640 60 60 29 246 78

Arched Conference Tables (Powered - Desk Top)

		3 IVIIVI P	vc Eage	Dimensions	Cubi	C
Description	Product Code	ML Price	HPL Price	$W \times D \times H$	Weight Feet	t

48" x 48" Arched with Desk Top Power

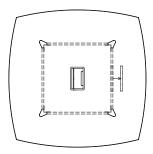


ASQ 48 A24 P 2295 2490 48 48 29 161 50

Includes:

- 48" x 48" Arched Square Top, (1) Section
- (1) 24"w x 24"d Architectural Base with Silver Metal Corner Accents
- (1) 10" x 28" Access Panel, Code: AP 1028
- (1) Power Centre, (2) power, 72" Cord, Silver, Code: INT SP 012-72
- Convenience Receptacle on underside
- For Data Options reference Telecom Plates, page 24

54" x 54" Arched with Desk Top Power

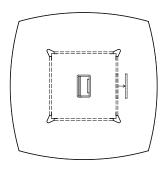


ASQ 54 A30 P 2680 2905 54 54 29 222 64

Includes:

- 54" x 54" Arched Square Top, (1) Section
- (1) 30"w x 30"d Architectural Base with Silver Metal Corner Accents
- (1) 10" x 28" Access Panel, Code: AP 1028
- (1) Power Centre, (2) power, 72" Cord, Silver, Code: INT SP 012-72
- Convenience Receptacle on underside
- For Data Options reference Telecom Plates, page 24

60" x 60" Arched with Desk Top Power

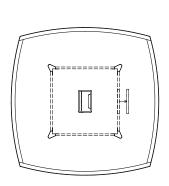


ASQ 60 A30 P 2825 3080 60 60 29 239 78

Includes:

- 60" x 60" Arched Square Top, (1) Section
- (1) 30"w x 30"d Architectural Base with Silver Metal Corner Accents
- (1) 10" x 28" Access Panel, Code: AP 1028
- (1) Power Centre, (2) power, 72" Cord, Silver, Code: INT SP 012-72
- Convenience Receptacle on underside
- For Data Options reference Telecom Plates, page 24

Arched with 1.5" Reverse Taper Hard Wood Edge & Desk Top Power

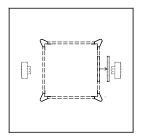


ASQ 48 A24 W P 4080 48 48 29 161 50 ASQ 54 A30 W P 4570 54 54 29 222 64 ASQ 60 A30 W P 4785 60 60 29 239 78

Square Conference Tables (Powered - Undermount)

		3 MM F	'VC Eage	Dimensions		Cubic
Description	Product Code	ML Price	HPL Price	$W \times D \times H$	Weight	Feet

48" x 48" Square with Undermount Power

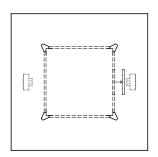


SQ 48 A24 PU2 2625 2810 48 48 29 179 50

Includes:

- 48" x 48" Square Top, (1) Section
- (1) 24"w x 24"d Architectural Base with Silver Metal Corner Accents
- (1) 10" x 28" Access Panel, Code: AP 1028
- (2) Power Centres, (4) power, 108" Cord, Black, Code: SECL 22 BL-108
- (4) RJ 45 cat 6 data connectors
- For Additional Power & Data Options reference pages 23 & 24

54" x 54" Square with Undermount Power

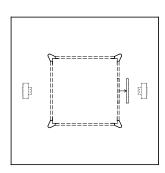


SQ 54 A30 PU2 2995 3200 54 54 29 228 64

Includes:

- 60" x 60" Square Top, (1) Section
- (1) 30"w x 30"d Architectural Base with Silver Metal Corner Accents
- (1) 10" x 28" Access Panel, Code: AP 1028
- (2) Power Centres, (4) power, 108" Cord, Black, Code: SECL 22 BL-108
- (4) RJ 45 cat 6 data connectors
- For Additional Power & Data Options reference pages 23 & 24

60" x 60" Square with Undermount Power

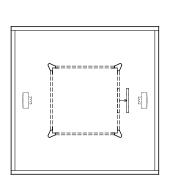


SQ 60 A30 PU2 3105 3340 60 60 29 246 78

Includes:

- 60" x 60" Square Top, (1) Section
- (1) 30"w x 30"d Architectural Base with Silver Metal Corner Accents
- (1) 10" x 28" Access Panel, Code: AP 1028
- (2) Power Centres, (4) power, 108" Cord, Black, Code: SECL 22 BL-108
- (4) RJ 45 cat 6 data connectors
- For Additional Power & Data Options reference pages 23 & 24

Square with 1.5" Reverse Taper Hard Wood Edge & Undermount Power

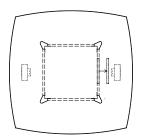


SQ 48 A24 W PU2	4345	48	48	29	179	50
SQ 54 A30 W PU2	4865	54	54	29	228	64
SQ 60 A30 W PU2	5080	60	60	29	246	78

Arched Conference Tables (Powered - Undermount)

		3 MM F	'VC Eage	Dimensions		Cubic
Description	Product Code	ML Price	HPL Price	$W \times D \times H$	Weight	Feet

48" x 48" Arched with Undermount Power

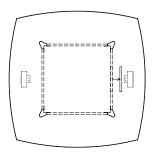


ASQ 48 A24 PU2 2735 2930 48 48 29 174 50

Includes:

- 48" x 48" Arched Square Top, (1) Section
- (1) 24"w x 24"d Architectural Base with Silver Metal Corner Accents
- (1) 10" x 28" Access Panel, Code: AP 1028
- (2) Power Centres, (4) power, 108" Cord, Black, Code: SECL 22 BL-108
- (4) RJ 45 cat 6 data connectors
- For Additional Power & Data Options reference pages 23 & 24

54" x 54" Arched with Undermount Power

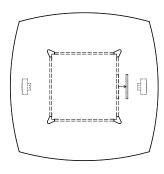


ASQ 54 A30 PU2 3120 3345 54 54 29 222 64

Includes:

- 54" x 54" Arched Square Top, (1) Section
- (1) 30"w x 30"d Architectural Base with Silver Metal Corner Accents
- (1) 10" x 28" Access Panel, Code: AP 1028
- (2) Power Centres, (4) power, 108" Cord, Black, Code: SECL 22 BL-108
- (4) RJ 45 cat 6 data connectors
- For Additional Power & Data Options reference pages 23 & 24

60" x 60" Arched with Undermount Power



ASQ 60 A30 PU2 3265 3520 60 60 29 239 78

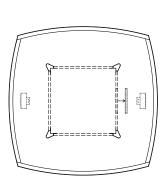
Includes:

- 60" x 60" Arched Square Top, (1) Section
- (1) 30"w x 30"d Architectural Base with Silver Metal Corner Accents
- (1) 10" x 28" Access Panel, Code: AP 1028
- (2) Power Centres, (4) power, 108" Cord, Black, Code: SECL 22 BL-108

Wood Edge HPL Price

- (4) RJ 45 cat 6 data connectors
- For Additional Power & Data Options reference pages 23 & 24

Arched with 1.5" Reverse Taper Hard Wood Edge & Undermount Power

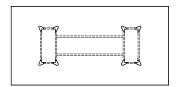


ASQ 48 A24 W PU2 4520 48 48 29 174 50
ASQ 54 A30 W PU2 5010 54 54 29 222 64
ASQ 60 A30 W PU2 5225 60 60 29 239 78

Rectangular Conference Tables (Non-Powered)

3	•	3 MM P	VC Edge	Dimensions		Cubic
Description	Product Code	ML Price	HPL Price	$W \times D \times H$	Weight	Feet

96" x 48" Rectangular



Includes:

REC 9848 A24

• 96" x 48" Rectangular Top, (1) Section

2805

• (2) 12"w x 24"d Architectural Bases with Silver Metal Corner Accents

3190

96 48 29

120 48 29

100

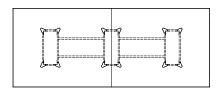
271

366

65

• (1) Set of 40.5" x 6" Linking Rails

120" x 48" Rectangular



REC 12048 A24 Includes:

• 120" x 48" Rectangular Top, (2) Sections

4015

• (3) 12"w x 24"d Architectural Bases with Silver Metal Corner Accents

4445

• (2) Sets of 27.5" x 6" Linking Rails

144" & 168" x 48" Rectangular

REC 14448 A24

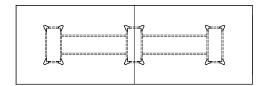
4225

4740 144 48 29

405 78

Includes:

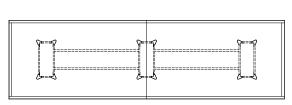
- 144" x 48" Rectangular Top, (2) Sections
- \bullet (3) 12"w x 24"d Architectural Bases with Silver Metal Corner Accents
- (2) Sets of 39.5" x 6" Linking Rails



REC 16848 A24 4670 5425 168 48 29 444 90 Includes:

- 168" x 48" Rectangular Top, (2) Sections
- (3) 12"w x 24"d Architectural Bases with Silver Metal Corner Accents
- (2) Sets of 51.5" x 6" Linking Rails

Rectangular with 1.5" Reverse Taper Hard Wood Edge

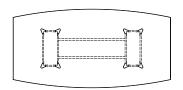


REC 9648 A24 W	4560	96 48 29	271	100
REC 12048 A24 W	6295	120 48 29	366	65
REC 14448 A24 W	6640	144 54 29	405	78
REC 16848 A24 W	7350	168 60 29	444	90

Boat Shape Conference Tables (Non-Powered)

•		3 MM P	VC Edge	Dimensions		Cubic
Description	Product Code	ML Price	HPL Price	$W \times D \times H$	Weight	Feet

96" x 48/38" Boat Shape



Includes:

BT 964838 A24

• 96" x 48/38" Boat Shape Top, (1) Section

2915

• (2) 12"w x 24"d Architectural Bases with Silver Metal Corner Accents

3315

96 48 29

120 48 29

261

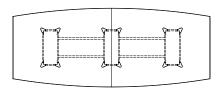
354

65

100

• (1) Set of 40.5" x 6" Linking Rails

120" x 48/38" Boat Shape



Includes:

BT 1204838 A24

• 120" x 48/38" Boat Shape Top, (2) Sections

4155

• (3) 12"w x 24"d Architectural Bases with Silver Metal Corner Accents

4605

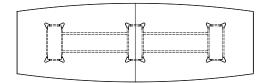
• (2) Sets of 27.5" x 6" Linking Rails

144" & 168" x 48/38" Boat Shape

BT 1444838 A24 4390 4930 144 48 29 391 7

Includes:

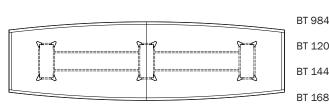
- 144" x 48/38" Boat Shape Top, (2) Sections
- (3) 12"w x 24"d Architectural Bases with Silver Metal Corner Accents
- (2) Sets of 39.5" x 6" Linking Rails



BT 1684838 A24 4885 5670 168 48 29 428 90 Includes:

- 168" x 48/38" Boat Shape Top, (2) Sections
- (3) 12"w x 24"d Architectural Bases with Silver Metal Corner Accents
- (2) Sets of 51.5" x 6" Linking Rails

Boat Shape with 1.5" Reverse Taper Hard Wood Edge

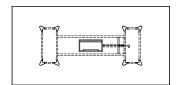


BT 984838 A24 W	4675	96 48 29	261	100
BT 1204838 A24 W	6440	120 48 29	354	65
BT 1444838 A24 W	6815	144 48 29	391	78
BT 1684838 A24 W	7580	168 60 29	428	90

Rectangular Conference Tables (Powered - Desk Top)

		3 MINI PVC Eage		Dimensions		Cubic
Description	Product Code	ML Price	HPL Price	$W \times D \times H$	Weight	Feet

96" x 48" Rectangular with Desk Top Power

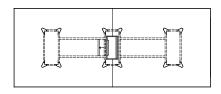


REC 9848 A24 P 4060 4445 96 48 29 285 100

Includes:

- 96" x 48" Rectangular Top, (1) Section
- (2) 12"w x 24"d Architectural Bases with Silver Metal Corner Accents
- (1) 10" x 28" Access Panel, Code: AP 1028
- (1) Set of 40.5" x 6" Linking Rails
- (1) 12" Wire Manager
- (1) Power Centre, (4) power, 72" Cord, Silver, Code: INT TTDC4-72
- Convenience Receptacle on underside, 15 Amp circuit breaker
- For Data Options reference Telecom Plates, page 24

120" x 48" Rectangular with Desk Top Power



REC 12048 A24 P 5245 5675 120 48 29 380 65

Includes:

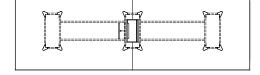
- 120" x 48" Rectangular Top, (2) Sections
- (3) 12"w x 24"d Architectural Bases with Silver Metal Corner Accents
- (1) 10" x 28" Access Panel, Code: AP 1028
- (2) Sets of 27.5" x 6" Linking Rails
- (1) Power Centre, (4) power, 72" Cord, Silver, Code: INT TTDC4-72
- Convenience Receptacle on underside, 15 Amp circuit breaker
- For Data Options reference Telecom Plates, page 24

144" & 168" x 48" Rectangular with Desk Top Power



Includes:

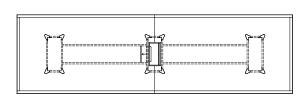
- 144" x 48" Rectangular Top, (2) Sections
- (3) 12"w x 24"d Architectural Bases with Silver Metal Corner Accents
- (1) 10" x 28" Access Panel, Code: AP 1028
- (2) Sets of 39.5" x 6" Linking Rails
- (1) Power Centre, (4) power, 72" Cord, Silver, Code: INT TTDC4-72
- Convenience Receptacle on underside, 15 Amp circuit breaker
- For Data Options reference Telecom Plates, page 24



REC 16848 A24 P 5900 6655 168 48 29 458 90 Includes:

- 168" x 48" Rectangular Top, (2) Sections
- (3) 12"w x 24"d Architectural Bases with Silver Metal Corner Accents
- (1) 10" x 28" Access Panel, Code: AP 1028
- (2) Sets of 51.5" x 6" Linking Rails
- (1) Power Centre, (4) power, 72" Cord, Silver, Code: INT TTDC4-72
- Convenience Receptacle on underside, 15 Amp circuit breaker
- For Data Options reference Telecom Plates, page 24

Rectangular with 1.5" Reverse Taper Hard Wood Edge & Desk Top Power

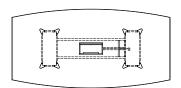


REC 9848 A24 W P	5815	48	48	29	285	100
REC 12048 A24 W P	7525	48	48	29	380	65
REC 14448 A24 W P	7870	54	54	29	419	78
REC 16848 A24 W P	8580	60	60	29	458	90

Boat Shape Conference Tables (Powered - Desk Top)

		3 MM P	VC Edge	Dimensions		Cubic
Description	Product Code	ML Price	HPL Price	$W \times D \times H$	Weight	Feet

96" x 48/38" Boat Shape with Desk Top Power

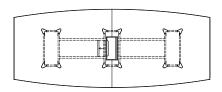


BT 9648 A24 P 4170 4570 96 48 29 275 100

Includes:

- 96" x 48/38" Boat Shape Top, (1) Section
- (2) 12"w x 24"d Architectural Bases with Silver Metal Corner Accents
- (1) 10" x 28" Access Panel, Code: AP 1028
- (1) Set of 40.5" x 6" Linking Rails
- (1) 12" Wire Manager
- (1) Power Centre, (4) power, 72" Cord, Silver, Code: INT TTDC4-72
- Convenience Receptacle on underside, 15 Amp circuit breaker
- For Data Options reference Telecom Plates, page 24

120" x 48/38" Boat Shape with Desk Top Power



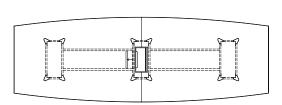
BT 12048 A24 P 5385 5835 120 48 29 368 65

Includes:

Includes:

- 120" x 48/38" Boat Shape Top, (2) Sections
- (3) 12"w x 24"d Architectural Bases with Silver Metal Corner Accents
- (1) 10" x 28" Access Panel, Code: AP 1028
- (2) Sets of 27.5" x 6" Linking Rails
- (1) Power Centre, (4) power, 72" Cord, Silver, Code: INT TTDC4-72
- Convenience Receptacle on underside, 15 Amp circuit breaker
- For Data Options reference Telecom Plates, page 24

144" & 168" x 48/38" Boat Shape with Desk Top Power



BT 1444838 A24 P 5620 6160 144 48 29

- 144" x 48/38" Boat Shape Top, (2) Sections
- (3) 12"w x 24"d Architectural Bases with Silver Metal Corner Accents

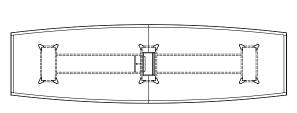
405

- (1) 10" x 28" Access Panel, Code: AP 1028
- (2) Sets of 39.5" x 6" Linking Rails
- (1) Power Centre, (4) power, 72" Cord, Silver, Code: INT TTDC4-72
- Convenience Receptacle on underside, 15 Amp circuit breaker
- For Data Options reference Telecom Plates, page 24

BT 1684838 A24 P 6115 6900 168 48 29 442 90

- 168" x 48/38" Boat Shape Top, (2) Sections
- (3) 12"w x 24"d Architectural Bases with Silver Metal Corner Accents
- (1) 10" x 28" Access Panel, Code: AP 1028
- (2) Sets of 51.5" x 6" Linking Rails
- (1) Power Centre, (4) power, 72" Cord, Silver, Code: INT TTDC4-72
- Convenience Receptacle on underside, 15 Amp circuit breaker
- For Data Options reference Telecom Plates, page 24

Boat Shape with 1.5" Reverse Taper Hard Wood Edge & Desk Top Power

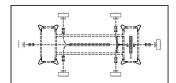


BT 964838 A24 W P	5930	96 48 29	275	100
BT 1204838 A24 W P	7670	120 48 29	368	65
BT 1444838 A24 W P	8045	144 48 29	405	78
BT 1684838 A24 W P	8810	168 48 29	442	90

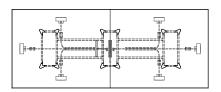
Rectangular Conference Tables (Powered - Undermount)

Description 2 3 MM PVC Edge Dimensions Cubic Product Code ML Price HPL Price W x D x H Weight Feet

96" x 48" Rectangular with Undermount Power



120" x 48" Rectangular with Undermount Power



REC 9648 A24 PU6 5880 6265 96 48 29 296 100

Includes:

- 96" x 48" Rectangular Top, (1) Section
- (2) 12"w x 24"d Architectural Bases with Silver Metal Corner Accents
- (1) 10" x 28" Access Panel, Code: AP 1028
- \bullet (1) Set of 40.5" x 6" Linking Rails
- (6) 3" Wire Managers & (1) 24" Wire Managers
- (1) 6 Outlet Power Strip with Surge Protector, Code: PB 6-120
- (6) Power Centres, (12) power, 108" Cord, Black, Code: SECL 22 BL-108
- (12) RJ 45 cat 6 data connectors
- For Additional Power & Data Options reference pages 23 & 24

REC 12048 A24 PU6 7110 7540 120 48 29 393 65

Includes:

- 120" x 48" Rectangular Top, (2) Sections
- (3) 12"w x 24"d Architectural Bases with Silver Metal Corner Accents
- (1) 10" x 28" Access Panel, Code: AP 1028
- (2) Sets of 27.5" x 6" Linking Rails
- (6) 3" Wire Managers & (2) 18" Wire Managers
- (1) 6 Outlet Power Strip with Surge Protector, Code: PB 6-120
- (6) Power Centres, (12) power, 108" Cord, Black, Code: SECL 22 BL-108
- (12) RJ 45 cat 6 data connectors
- For Additional Power & Data Options reference pages 23 & 24

144" & 168" x 48" Rectangular with Undermount Power

REC 14448 A24 PU6 7350 7865 144 48 29 433 78

Includes:

- 144" x 48" Rectangular Top, (2) Sections
- (3) 12"w x 24"d Architectural Bases with Silver Metal Corner Accents
- (1) 10" x 28" Access Panel, Code: AP 1028
- (2) Sets of 39.5" x 6" Linking Rails
- (6) 3" Wire Managers & (2) 24" Wire Managers
- (1) 6 Outlet Power Strip with Surge Protector, Code: PB 6-120
- (6) Power Centres, (12) power, 108" Cord, Black, Code: SECL 22 BL-108
- (12) RJ 45 cat 6 data connectors
- For Additional Power & Data Options reference pages 23 & 24

REC 16848 A24 PU6 7815 8570 168 48 29 473 90

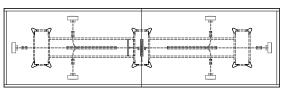
Includes:

- 168" x 48" Rectangular Top, (2) Sections
- (3) 12"w x 24"d Architectural Bases with Silver Metal Corner Accents
- (1) 10" x 28" Access Panel, Code: AP 1028
- (2) Sets of 51.5" x 6" Linking Rails
- (6) 3" Wire Managers & (2) 30" Wire Managers
- (1) 6 Outlet Power Strip with Surge Protector, Code: PB 6-120
- (6) Power Centres, (12) power, 108" Cord, Black, Code: SECL 22 BL-108

Wood Edge HPL Price

- (12) RJ 45 cat 6 data connectors
- For Additional Power & Data Options reference pages 23 & 24

Rectangular with 1.5" Reverse Taper Hard Wood Edge & Undermount Power

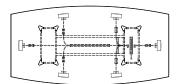


1	REC 9648 A24 W PU6	7635	96 48 29	296	100
	REC 12048 A24 W PU6	9390	120 48 29	393	65
	REC 14448 A24 W PU6	9765	144 48 29	433	78
	REC 16848 A24 W PU6	10495	168 48 29	473	90

Boat Shape Conference Tables (Powered - Undermount)

Bescription 3 MM PVC Edge Dimensions Cubic Product Code ML Price HPL Price W x D x H Weight Feet

96" x 48/38" Boat Shape with Undermount Power

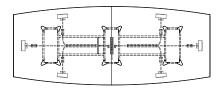


BT 964838 A24 PU6 5990 6390 96 48 29 286 100

Includes:

- 96" x 48/38" Boat Shape Top, (1) Section
- (2) 12"w x 24"d Architectural Bases with Silver Metal Corner Accents
- (1) 10" x 28" Access Panel, Code: AP 1028
- \bullet (1) Set of 40.5" x 6" Linking Rails
- (6) 3" Wire Managers & (1) 24" Wire Managers
- (1) 6 Outlet Power Strip with Surge Protector, Code: PB 6-120
- (6) Power Centres, (12) power, 108" Cord, Black, Code: SECL 22 BL-108
- (12) RJ 45 cat 6 data connectors
- For Additional Power & Data Options reference pages 23 & 24

120" x 48/38" Boat Shape with Undermount Power



BT 1204838 A24 PU6 7250 7700 120 48 29 381 65

Includes:

- 120" x 48/38" Boat Shape Top, (2) Sections
- (3) 12"w x 24"d Architectural Bases with Silver Metal Corner Accents
- (1) 10" x 28" Access Panel, Code: AP 1028
- (2) Sets of 27.5" x 6" Linking Rails
- (6) 3" Wire Managers & (2) 18" Wire Managers
- (1) 6 Outlet Power Strip with Surge Protector, Code: PB 6-120
- (6) Power Centres, (12) power, 108" Cord, Black, Code: SECL 22 BL-108
- (12) RJ 45 cat 6 data connectors
- For Additional Power & Data Options reference pages 23 & 24

144" & 168" x 48/38" Boat Shape with Undermount Power

BT 1444838 A24 PU6 7515 8055 144 48 29 419 78

Includes:

- 144" x 48/38" Boat Shape Top, (2) Sections
- (3) 12"w x 24"d Architectural Bases with Silver Metal Corner Accents
- (1) 10" x 28" Access Panel, Code: AP 1028
- (2) Sets of 39.5" x 6" Linking Rails
- (6) 3" Wire Managers & (2) 24" Wire Managers
- (1) 6 Outlet Power Strip with Surge Protector, Code: PB 6-120
- (6) Power Centres, (12) power, 108" Cord, Black, Code: SECL 22 BL-108
- (12) RJ 45 cat 6 data connectors
- \bullet For Additional Power & Data Options reference pages 23 & 24

BT 1684838 A24 PU6 8030 8815 168 48 29 457 90

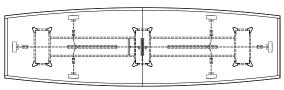
Includes:

- 168" x 48/38" Boat Shape Top, (2) Sections
- (3) 12"w x 24"d Architectural Bases with Silver Metal Corner Accents
- (1) 10" x 28" Access Panel, Code: AP 1028
- (2) Sets of 51.5" x 6" Linking Rails
- (6) 3" Wire Managers & (2) 30" Wire Managers
- (1) 6 Outlet Power Strip with Surge Protector, Code: PB 6-120
- (6) Power Centres, (12) power, 108" Cord, Black, Code: SECL 22 BL-108

Wood Edge HPL Price

- (12) RJ 45 cat 6 data connectors
- For Additional Power & Data Options reference pages 23 & 24

Boat Shape with 1.5" Reverse Taper Hard Wood Edge & Undermount Power

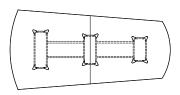


BT 964838 A24 W PU6	7750	96 48 29	286	100
BT 1204838 A24 W PU6	9535	120 48 29	381	65
BT 1444838 A24 W PU6	9940	144 48 29	419	78
BT 1684838 A24 W PU6	10725	168 48 29	457	90

Arc End Wedge Conference Tables (Non-Powered)

<u> </u>	•	3 MM P	VC Edge	Dimensions		Cubic
Description	Product Code	ML Price	HPL Price	W x D x H \	Weight	Feet

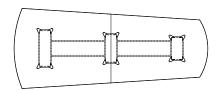
120" x 60/42" Arc End Wedge



AEW 1206042 AB 4255 4710 120 60 29 369 81 Includes:

- 120" x 60" x 48" Arc End Wedge Top, (2) Sections
- (1) 12"w x 30"d Architectural Base with Silver Metal Corner Accents
- (1) 12"w x 24"d Architectural Base with Silver Metal Corner Accents
- (1) 12"w x 20"d Architectural Base with Silver Metal Corner Accents
- (2) Sets of 27.5" x 6" Linking Rails

144" x 60/42" Arc End Wedge



AEW 1446042 AB 4505 5050 144 60 29 408 96 Includes:

- 144" x 60" x 48" Arc End Wedge Top, (2) Sections
- (1) 12"w x 30"d Architectural Base with Silver Metal Corner Accents
- (1) 12"w x 24"d Architectural Base with Silver Metal Corner Accents
- (1) 12"w x 20"d Architectural Base with Silver Metal Corner Accents
- (2) Sets of 39.5" x 6" Linking Rails

168" x 60/42" Arc End Wedge

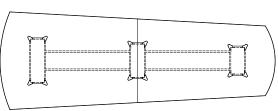
AEW 1686042 AB 5015 5810 168 60 29 447 112

Includes

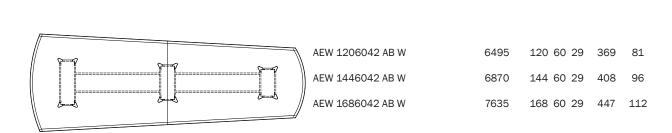
- 168" x 60" x 48" Arc End Wedge Top, (2) Sections
- (1) 12"w x 30"d Architectural Base with Silver Metal Corner Accents
- (1) 12"w x 24"d Architectural Base with Silver Metal Corner Accents
- (1) 12"w x 20"d Architectural Base with Silver Metal Corner Accents

Wood Edge HPL Price

• (2) Sets of 51.5" x 6" Linking Rails



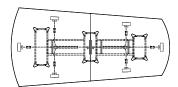
Arc End Wedge with 1.5" Reverse Taper Hard Wood Edge



Arc End Wedge Conference Tables (Powered - Undermount)

3 MM PVC Edge Dimensions Cubic
Description Product Code ML Price HPL Price W x D x H Weight Feet

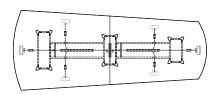
120" x 60/42" Arc End Wedge with Undermount Power



AEW 1206042 AB PU6 7350 7805 120 60 29 399 81 Includes:

- 120" x 60" x 48" Arc End Wedge Top, (2) Sections
- (1) 12"w x 30"d Architectural Base with Silver Metal Corner Accents
- (1) 12"w x 24"d Architectural Base with Silver Metal Corner Accents
- (1) 12"w x 20"d Architectural Base with Silver Metal Corner Accents
- (2) Sets of 27.5" x 6" Linking Rails
- (1) 10" x 28" Access Panel, Code: AP 1028
- (6) 3" Wire Managers & (2) 18" Wire Managers
- (1) 6 Outlet Power Strip with Surge Protector, Code: PB 6-120
- (6) Power Centres, (12) power, 108" Cord, Black, Code: SECL 22 BL-108
- (12) RJ 45 cat 6 data connectors
- For Additional Power & Data Options reference pages 23 & 24

144" x 60/42" Arc End Wedge with Undermount Power



AEW 1446042 AB PU6 7630 8175 144 60 29 439 96

- 144" x 60" x 48" Arc End Wedge Top, (2) Sections
- (1) 12"w x 30"d Architectural Base with Silver Metal Corner Accents
- (1) 12"w x 24"d Architectural Base with Silver Metal Corner Accents
- (1) 12"w x 20"d Architectural Base with Silver Metal Corner Accents
- (2) Sets of 39.5" x 6" Linking Rails
- (1) 10" x 28" Access Panel, Code: AP 1028
- (6) 3" Wire Managers & (2) 24" Wire Managers
- (1) 6 Outlet Power Strip with Surge Protector, Code: PB 6-120
- (6) Power Centres, (12) power, 108" Cord, Black, Code: SECL 22 BL-108
- (12) RJ 45 cat 6 data connectors
- For Additional Power & Data Options reference pages 23 & 24

168" x 60/42" Arc End Wedge with Undermount Power

AEW 1686042 AB PU6 8160 8955 168 60 29 479 112

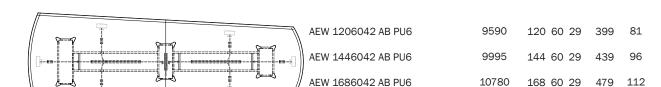
Includes

- 168" x 60" x 48" Arc End Wedge Top, (2) Sections
- (1) 12"w x 30"d Architectural Base with Silver Metal Corner Accents
- (1) 12"w x 24"d Architectural Base with Silver Metal Corner Accents
- (1) 12"w x 20"d Architectural Base with Silver Metal Corner Accents
- (2) Sets of 51.5" x 6" Linking Rails
- (1) 10" x 28" Access Panel, Code: AP 1028
- (6) 3" Wire Managers & (2) 30" Wire Managers
- (1) 6 Outlet Power Strip with Surge Protector, Code: PB 6-120
- (6) Power Centres, (12) power, 108" Cord, Black, Code: SECL 22 BL-108

Wood Edge HPL Price

- (12) RJ 45 cat 6 data connectors
- \bullet For Additional Power & Data Options reference pages 23 & 24

Arc End Wedge with 1.5" Reverse Taper Hard Wood Edge & Undermount Power



Power Solutions & Accessories

Description	Product Code	Power Centres	Dimensions W x D x H	Weight	Cubic Feet
Desk Top 2 Power	INT SP 012-72	460	10 6.5 2.6	5	0.1
	Includes: • (2) Power Receptacles, 15 A • (1) Convenience Receptacle • (1) Cutout for Telecom Plate • 72" Cord with Moulded Plug • Silver Finish Standard • For Data Options reference 1	on undersi	de		
Desk Top 4 Power					
1 1 1 1 1 1 1 1 1 1 1 1 1 1 1 1 1 1 1	INT TTDC4-72 Includes: • (4) Power Receptacles, 15 A • (1) Convenience Receptacle • (4) Cutouts for Telecom	on undersi		7	0.2
	72" Cord with Moulded PlugSilver Finish StandardFor Data Options reference 1		tes, page 24		
Undermount 2 Power & 2 Data					
国居居园 日	SECL 22 BL-108 Includes: • (2) Power Receptacles • (2) RJ45's • 108" Cord with Moulded Plu	450 g, Black	6.3 2.2 2.5	2.5	0.08
Undermount 3 Power & 1 Telecom Plate Cutout					
	SECL 3C BL-108 Includes: • (3) Power Receptacles • (1) Telecom Plate Cutout • 108" Cord with Moulded Plu • For Data Options reference 1	_	8.2 2.2 2.5 tes, page 24	3	0.1
Undermount 1 Power & 2 USB					
[- 1 <u>1</u>]	SECL-1USB-B-108 Includes: • (1) Power Receptacle • (2) USB • 108" Cord with Moulded Plu	505 g, Black	3.5 2.2 2.5	2	0.06
Undermount 3 Power & 2 USB					
	SECL-3USB-B-108 Includes: • (3) Power Receptacles • (2) USB • 108" Cord with Moulded Plu	520 g, Black	8.3 2.2 2.5	3	0.1
Undermount 1 Power, 2 USB & 1 Telecom Plate Cuto					
	SECL-1U-D-B-108 Includes: • (1) Power Receptacle • (2) USB • (1) Telecom Plate Cutout • 108" Cord with Moulded Plu • For Data Options reference 1		8.3 2.2 2.5 tes, page 24	3	0.1
Undermount 3 Power, 2 USB & 1 Telecom Plate Cuto					
	SECL-3U-D-B-108 Includes: • (3) Power Receptacles • (2) USB • (1) Telecom Plate Cutout • 108" Cord with Moulded Plu • For Data Options reference T	_	11.5 2.2 2.5 tes, page 24	3.5	0.13

Power Solutions & Accessories

Description	Product Code A	Power ccessories		nension: x D x l		Cubic Feet
Power Strip	PB 6-120 Includes: • (6) Outlets, 15 Amp Circuit Br	85 eaker	11	2.3 1.	8 3	0.03
	 Surge Protection with Surge Ir On/Off Illuminated Switch 120" Cord with Moulded Plug Putty Finish Standard Built-In Keyhole Slots for easy 	ndicator Lig	ht			
Access Panel	AP 1028	180	10	0.8 27.	5 5	0.15
	Includes: • (4) Furniture Connectors • (1) 4" x 2" Cable Cutout • PVC Edge	100	10	0.0 27.	,	0.10
J - Wire Managers						
	JWR 6 JWR 12 JWR 18 JWR 24 JWR 30	15 25 35 50 60	12 18 24	1.1 2. 1.1 2. 1.1 2. 1.1 2. 1.1 2.	3 1 3 1.5 3 2	0.01 0.02 0.03 0.04 0.05
Telecom Plate, Blank						
	TP BL Includes: • (1) Blank Telecom Plate	15	3.2	0.3 1.	9 0.07	0.01
Telecom Plate with 1 Data Connector						
	TP 1D Includes: • (1) Telecom Plate with Cutout • (1) RJ 45, Cat 6 Connector with			1.2 1.	9 0.08	0.01
Telecom Plate with 2 Data Connectors	TD 00	455		404		0.04
	TP 2D Includes: • (1) Telecom Plate with Cutout • (2) RJ 45, Cat 6 Connector wi			1.2 1.	9 0.13	0.01
Telecom Plate with 3 Data Connectors	TD 2D	230	2.0	1.2 1.	0.14	0.01
	TP 3D Includes: • (1) Telecom Plate with Cutout • (3) RJ 45, Cat 6 Connector wi	S		1.2 1.	9 0.14	0.01
Telecom Plate with HDMI, Mini Stereo & HD VGA						
• • • • • • • • • • • • • • • • • • •	TP HD MS VGA Includes: • (1) Telecom Plate with Cutout • (1) HDMI Female/Female with • (1) Mini Stereo Inline • (1) 15 Pin HD VGA Female/Fe	n 36" Patch	Cord		d	0.01

